LEADER'S GUIDE

1

SERIES: FOUNDATIONS FOR KIDS How To Start a Relationship With God

4th-5th

link

Lesson Overview

We're starting a new series today called, "Foundations for kids". Foundations is just a fancy word for saying we need to build our life on the right things. If we want a relationship with God, then we need to understand 3 important truths. This week we're going to talk about the first one which is, we start a relationship with God by trusting in Jesus. The Bible clearly tells us that we all have a sin problem that keeps us from having a relationship with God. Sin is wanting to go our own way instead of God's way. So, Jesus came to fix this problem. He came to die for OUR sins to set us free from the power of sin. Isn't that amazing? He did it because he loves us so much. It's a gift that he offers us. All we have to do is accept the gift by putting our trust and faith in him. We do that by admitting we have a sin problem, asking for Jesus to forgive us, and inviting him into our hearts. It's that simple. Jesus did it all. We just have to accept his gift.

Big Idea

We start a relationship with God by trusting in Jesus.

Key Question

How do we put our trust in Jesus?

Memory Verse

Romans 3:22 "We are made right with God by placing our faith in Jesus Christ. And, this is true for everyone who believes, no matter who we are."

Classroom Agenda

- 1. (5 min) PLAY: Let kids start working on Activity Page #1. 2nd-5th puzzle key: Forgive, Gift, Jesus. Phrase: Trust in Jesus.
- 2. (5 min) WARM UP: Make a list of the stuff you got for your last birthday. Who gave you your presents? (Tip: When people bring us presents, we accept them without having to pay for them. Jesus offers us the gift of forgiveness.)
- 3. (5 min) **PREVIEW: Write out the Big Idea, Memory Verse, and Key Question on a whiteboard.** Have the kids copy it down on Activity Page #1 (if applicable).
- 4. (20 min) LARGE GROUP: Gather for songs and videos with other kids. Then return to class to finish this guide.
- 5. (2 min) RECAP: Read the Lesson Overview (see above).
- 6. (3 min) KQ: Answer the Key Question. (Answer: We admit that we have a sin problem and ask Jesus to forgive us. (It's that simple! Jesus offers us the free gift of forgiveness because he loves us. We don't have to pay money for it or jump through lots of hoops. All we have to do is receive Jesus' gift by admitting that we need him.)
 - Bonus Questions: What is the problem we all have that Jesus came to fix? How do we put our trust in Jesus? **4-5th:** Why is sin such a problem?
- 7. (5 min) EXPLORE: Read Ephesians 2:8-9. Jesus is God's gift to us. What do we have to do to get that gift? How much do we have to "pay" God for it? (Answer: This passage tells us about the beautiful gift of grace and forgiveness Jesus offers us. He came to pay for OUR sins so we didn't have to. There is nothing we can do to earn this gift. We just simply have to accept the gift with thankful hearts.)
- 8. (10 min) PLAY: Choose a group activity from Activity Page #2.
- 9. (5 min) CLOSE: Share prayer requests and pray as a class. Encourage kids to use the Family Guide at home with their parents and remind them to go online to pursueGOD.org/kids to find this week's lesson video.

Teacher instructions: Choose an activity for your classroom.

OPTION 1:RACE TO WRAP THE GIFT

Instructions:

- Divide the class into teams of 4. Give each team the following items:
 - Box or Bible (or something in the class that can be easily wrapped)
 - Wrapping paper
 - Bow
 - Tape
- Have teams race to wrap the item (box or Bible) to make it look like a gift. First to finish with the best looking gift, wins.

Supplies needed: Boxes/Bible (1 per team), Wrapping paper (1 sheet per team), Bow (1 per team), Scissors, Tape

Bonus Activity: "Find the Book"

Have the class divide into pairs and give each pair a Bible. Have them race to find the books below. First to find has to say if it's in the OT or NT.

Books: Amos, Jude, Acts

OPTION 2: JESUS IS A GIFT MEMORY GAME

Instructions:

- Have the class divide into groups of 4. Give each group a set of Memory Game cards (page 5-6).
- Have them mix them up and place them face down on the floor.
- Have kids take turns turning over 2 cards to try to find a pair. If they find a match, they get to keep those cards and take another turn. If not a match, they flip the cards over and the next kid gets a turn. Person who ends up with the most matches, wins.

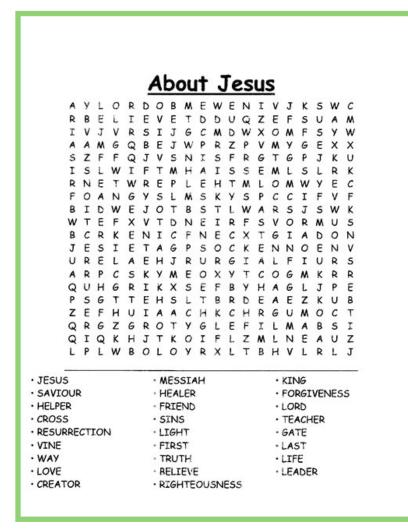
Supplies needed:

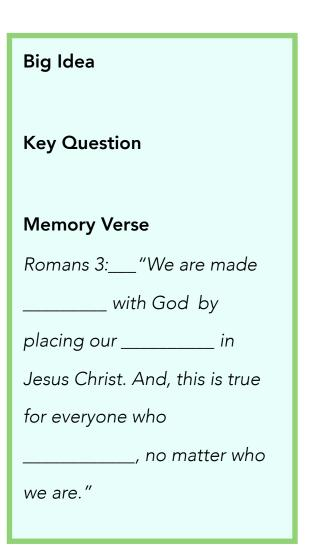
Memory Card template (pg. 5-6, precut, 1 set per group)

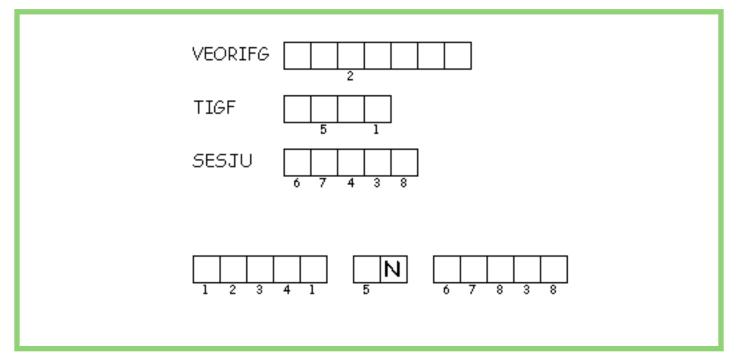
Bonus Activity: Bonus Activity: "Bible Hangman"

Words or phrases: Jesus forgives, Bible, Trust Jesus

Instructions: Solve the puzzles.










4th-5th

link





4th-5th

link

